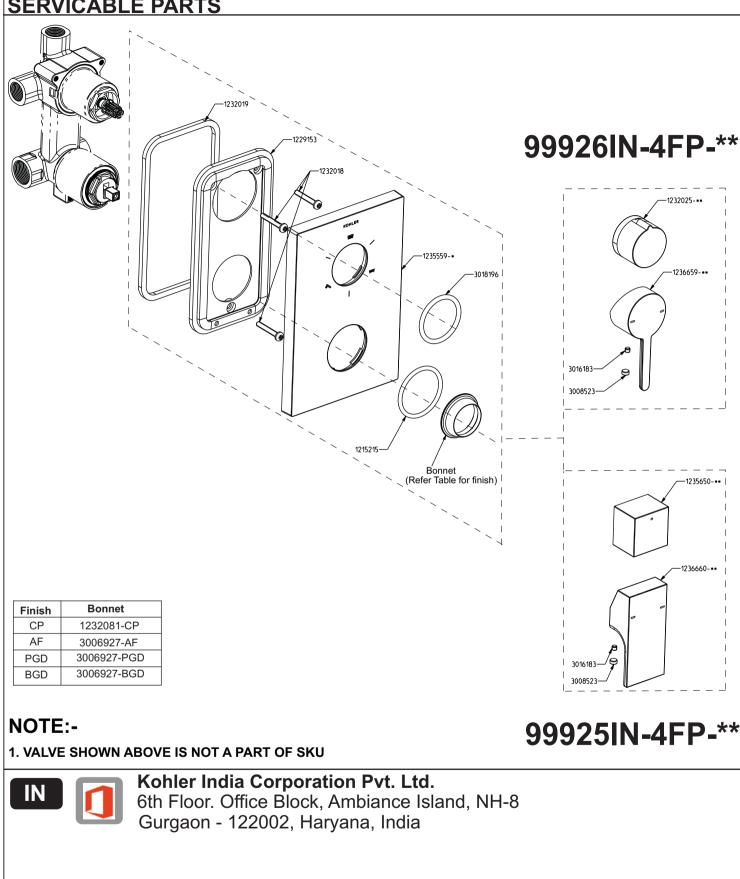
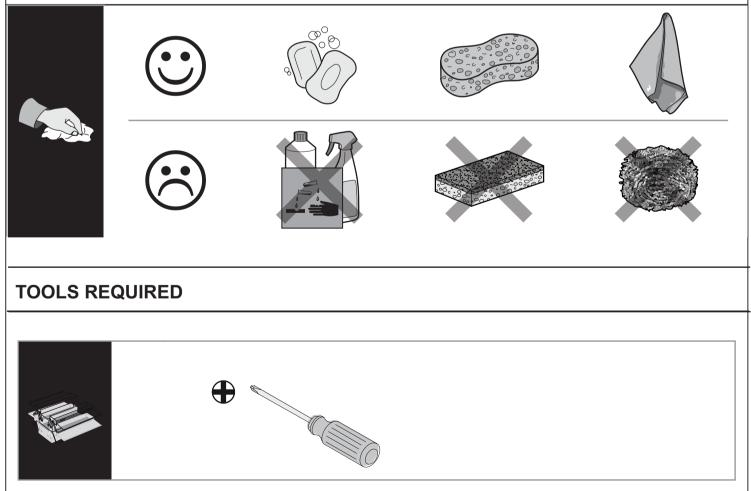
## **KOHLER**. SERVICABLE PARTS



# 707

Customer Care No : 1800 103 2244 (Toll Free) & +91-124-4319685 / 86 Customer Care Email : indiacustomercare@kohler.com www.kohler.co.in

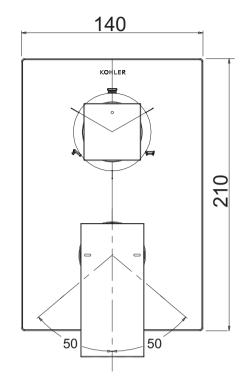
## KOHLER. AQUA TURBO 360 **Manual Valve Trims** INSTALLATION INSTRUCTIONS **AQUA TURBO 360 COMPLEMENTARY SQUARE TRIM** 99925IN-4FP-\*\* 99926IN-4FP-\*\* **AQUA TURBO 360 COMPLEMENTARY ROUND TRIM BEFORE YOU BEGIN** All information is based on the latest product information available at the time of publication. kohler Co.reserves the right to make changes in product characteristics, packaging, or availability at any time without Please leave these instructions for the customers. They contain important information. 1. Flush the water supply pipes thoroughly to remove debris. 2. Inspect the supply tubing for damage. Replace as necessary. 3. Observe local plumbing codes. 4. Check for leaks before covering the pipes, repairs as needed. 5. These trims use with valve assembly- 99924IN-\*\* **CLEANING INSTRUCTION**

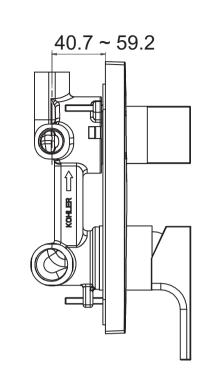


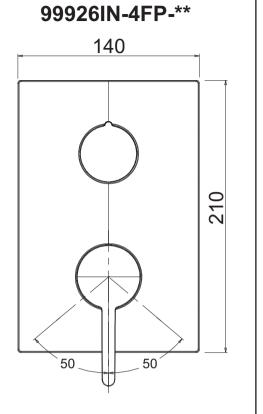
1232017-IN2-C

#### **ROUGH IN DIMENSIONS**

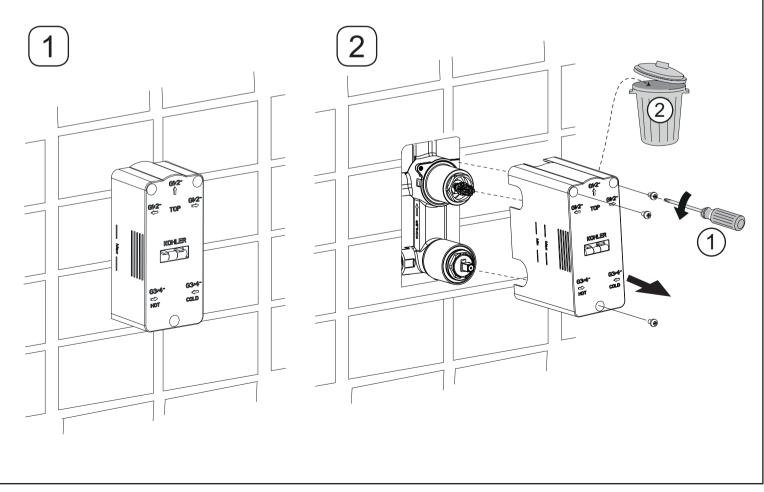
#### 99925IN-4FP-\*\*



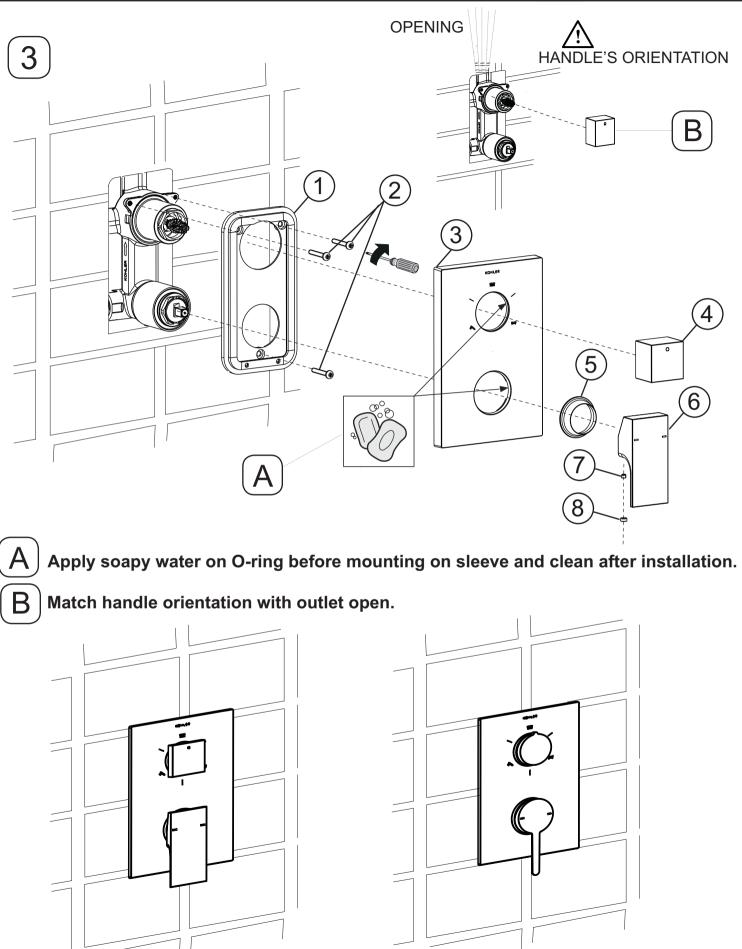




#### **INSTALLATION INSTRUCTIONS**



# **INSTALLATION INSTRUCTIONS**



\* INSTALLATION SHOWN IS COMMON FOR ALL THE TRIMS COME WITH 99924IN-\*\* VALVE ASSEMBLY