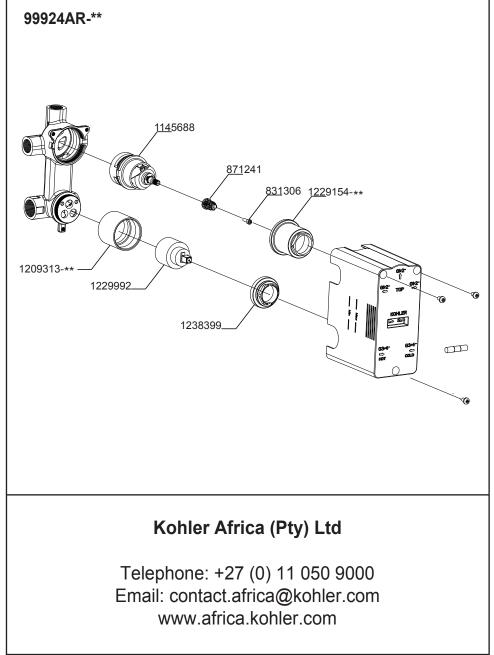
## KOHLER SERVICABLE PARTS



# KOHLER INSTALLATION INSTRUCTIONS

### AQUA TURBO 360

### 99924AR-\*\* AQUA TURBO 360 MANUAL HIGH FLOW VALVE

#### **BEFORE YOU BEGIN**

All information is based on the latest product information available at the time of publication. Kohler Co. reserves the right to make changes in product characteristics, packaging, or availability at any time without notice.

Please leave these instructions for the consumer. They contain important information.

#### **TOOLS REQUIRED**



#### **OPERATIONAL REQUIREMENTS**



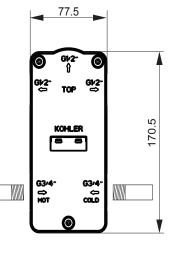
3 Bar (Recommended) 0.5 - 5.5 Bar (Operating range) 8 Bar (Maximum test pressure) **T** < 65 (°C)

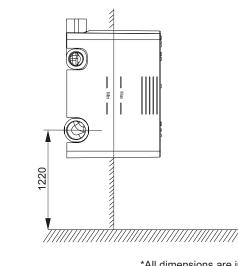
Balanced supply is recommended.

#### **ROUGH IN DIMENSIONS**



1





\*All dimensions are in mm.

4

