

# **MODERN LIFE**

INSTALLATION INSTRUCTIONS
VITREOUS CHINA WALL-HUNG P-TRAP TOILET
K-77142IN-SS-\*

## **BEFORE YOU BEGIN**



WARNING: Risk of personal injury or product damage. Handle with care.

Vitreous China can break or chip if the bolts and nuts are over-tightened, or if the product is handled carelessly.

- Observe all local plumbing and building codes.
- Carefully inspect the new toilet for any damage.
- If the In-wall tank is not installed, refer to the manufacturer's instructions before installation.

#### ORDERING INFORMATION

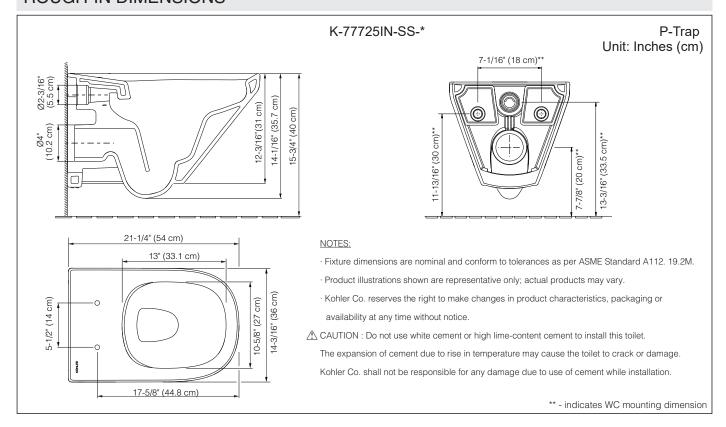


#### RECOMMENDED TANKS

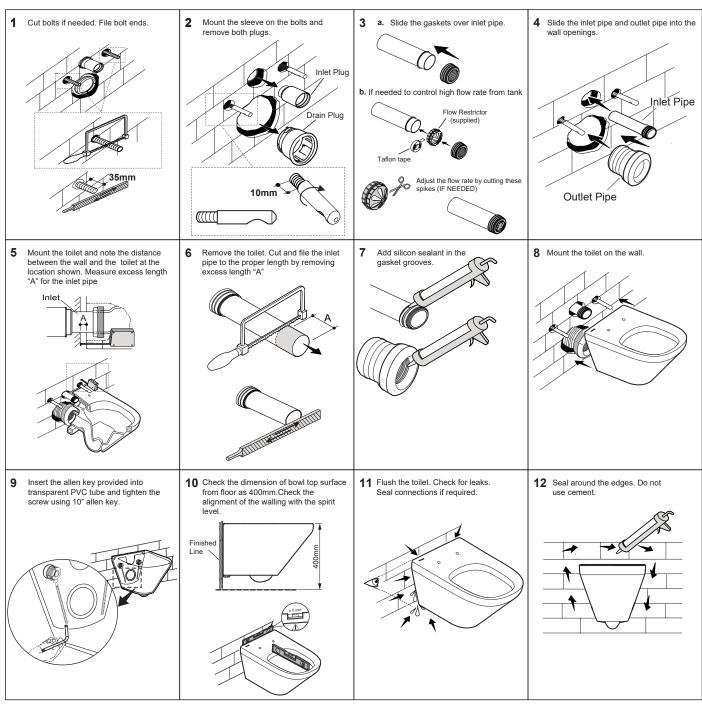
| Description             | In-wall Tank     | Cover/Faceplate  |
|-------------------------|------------------|--|
| Instaflush In-wall Tank | K-77027IN-M/P-NA | K-4417IN-M-*, K-8857IN-M-*, K-75890IN-M/P-*, K-75891IN-M-* ,K-5413IN-M/P-* |

# Product is compliant to flush performance tests as per ASME A112.19.2 at given flush volumes only when tested as per Kohler In-wall tanks mentioned in section above "RECOMMENDED TANKS".

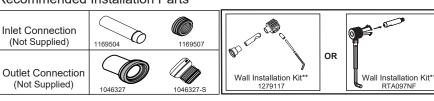
### **ROUGH-IN DIMENSIONS**



## **INSTALLATION INSTRUCTIONS**



#### Recommended Installation Parts





Allen Key 9 1/2

Note:- Dimension A (as shown in picture 5-6 above) to be adjusted as per specific site equirements. \*\*Wall Installation kit shown is supplied with toilet.

Toll Free 1800 103 2244 kohler.co.in © 2016-19 Kohler Co.